

Products & Services

Technology you can trust.





Since its incorporation in 1999, Guided Ultrasonics Limited (GUL) has pioneered the Guided Wave Testing (GWT) method for pipeline inspection and monitoring.

GUL is a high technology company with a unique culture based on world-class customer service, excellence, teamwork, and commitment to meritocracy. The quality of our people is the cornerstone of our continuing success. We stand out because we are responsive to and understand our client needs.

GUL develops and delivers innovative, visionary and essential technologies for a substantial and diversified client base around the world that includes oil and gas companies, refineries, chemical processing, transport infrastructure, and power generation enterprises. We do not provide an inspection service. Our inspection equipment and monitoring services provide inspectors and asset owners information that enables them to safely increase the efficiency of their facilities.

The company has its headquarters are London (UK), and offices in Houston (Texas, USA) and Kuala Lumpur (Malaysia), and a network of representatives all over the world.

I first started the research into guided waves (Lamb waves) for plate and plate like structures over 30 years ago. My post-graduate research was directed towards using guided waves for the inspection of pipes, primarily as a screening method. Further research improved the method to the point it was possible to manufacture a system that could be taken on site.

The first guided wave system was built in 1996 and since then, research and development has never stopped. Although the equipment and the office are unrecognisable as the same company, the people have remained and have been joined by a growing number of young, enthusiastic and talented professionals. This has helped GUL to continuously develop new and improved products, as well as to branch out into new areas, in response to the needs of our long standing partners in the inspection industry.

It has been a joint effort between GUL and our partners in this new and expanding part of the NDT industry, which has helped to deliver a first-rate service to major energy and power companies around the world.



Dr David Alleyne CEO

This Catalogue is for guidance only. Specifications may change without notice. A formal quotation will be issued by Guided Ultrasonics Limited (GUL) for any potential purchase. Wavemaker®, QSR®, gPIMS®, and Compact® are registered trademarks of Guided Ultrasonics Limited. This Catalogue is GUL proprietary. It cannot be copied or reproduced without the written authorisation from GUL.














SCREENING

The Wavemaker® System is the most powerful and reliable long-range guided wave screening equipment in the market. An efficient solution for many inspection challenges: regular repeat inspections, in-service inspections, difficult-to-access piping, road crossings, buried pipe, high-temperature piping, and many others. Typical pipe screening applications include:

- · Corrosion under insulation
- Corrosion under pipe supports
- Internal corrosion

- Weld defects
- Erosion
- Pits under sludge





Wavemaker® G4mini

The Wavemaker® G4mini system is designed to guickly inspect 100% of the volume of long lengths of pipelines from one position.

The Wavemaker® G4mini offers all of the traditional Wavemaker® features and some new ones in a small (22 x 30 x 13 cm) and lightweight package.

The G4^{mini} automatically recognises the sensor and allows the inspector to very quickly configure the test options, ensuring best data quality.



Lightweight 4.5 kg / 9.9 lbs



Removable Battery



Boost Function



16 Data Channels



7" LCD Touch Screen



Fast Ethernet Collection



High Speed Data Acquisition

Frequency Range



On-Board Diagnostics



Built-In GPS



Operator Identification



Wireless Option (Accessory)

Configurations

Extended

Base

Base level instrument compatible with the EFC Solid, EFC Inflatable, and Compact® rings; suitable for most common above-ground screening applications.

Extension licenses can be added.

Full

This instrument can be used with all pipe. tube, and monitoring transduction systems produced by GUL.

Supplied with



WavePro™ License



LEMO® Cables



Mains Charger



USB Cable



Ethernet Cable

Optional

- Laptop with pre-installed WavePro™
- Software modules for G4^{mini} Base
- Wide range of LEMO® cables
- EFC Processing Licence
- In-car charger
- Absolute Calibration software
- · Warranty extension options
- LAN cable adapter

SCREENING SCREENING



WavePro4[™] Software

The WavePro4™ guided wave analysis software runs on a Windows® based operating system and interfaces with the Wavemaker® G4 and G4mini instrument.

The software assists with the collection of data, the validation and analysis of the data, and the reporting of the results. Its many features simplify and speed up the inspectors' tasks while exploiting the full potential of guided wave screening.

The software continues to evolve to bring new features that enhance the capabilities of guided wave screening.

A perpetual licence for use of the software is included in the price of the Wavemaker®.



Windows® 7 to 11



Multiple Connection Interface Options



User Friendly



Rapid Data Processing



Quick Schematic



Report Generator



Seamless Frequency Sweeping

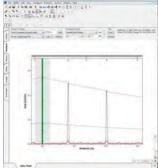


Advanced Data Quality Checks



Routine Software Updates


Basic Features



Amplitude Scan (A-Scan)

The main features of the A-Scan are the Distance-Amplitude Correction (DAC) curves, symmetric (black) signals & the non-symmetric (red) signals.

These features provide information about the type of features or defects, including their location along the inspected pipe length and an estimated cross-sectional change.

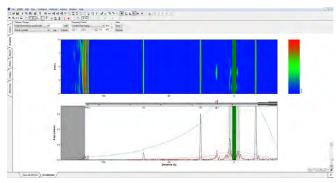


Report Generator

Once the data has been analysed by a trained inspector, the data can be automatically compiled into a single report which would include the A-Scans, reflection annotations and operator notes.

The report can be output to either PDF, Word Document or Excel Spreadsheet format for flexibility.

Enhanced Focusing Capability (EFC)



Unrolled Pipe Display (C-Scan)

Enhanced Focusing Capability (EFC) Processing Licence activates full matrix data capture (FMC) and the advanced post-processing data analysis. This capability focuses the guided wave energy allowing the software to generate an unrolled image of the pipe (C-Scan). Defects and pipe features can be more easily located, including their orientation around the pipe circumference. The example in the figure above demonstrates how a defect can be easily visualised and located on the pipe using the C-Scan.



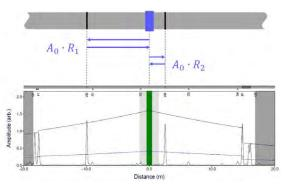
Wavemaker® G4 / G4^{mini} Synthetic Focusing





Orientation of Features

Absolute Calibration



A-Scan with Absolute Calibration & Simulated Reverberation

The absolute calibration licence activates the processing functionality required for automatic amplitude calibration and reverberation simulation. It calculates the DAC amplitude levels, resulting in accurate assessment of indications. The software checks whether absolute calibration is valid for a given guided wave result. The simulated reverberation feature will also assist inspectors with the identification of false echoes through the use of advanced signal processing.







SCREENING SCREENING



Compact® Rings

The Compact® rings are designed to be lightweight and low profile while still providing excellent results. This makes them the default solution for most applications.

These rings were re-engineered, reducing weight by 35%, axial width by 30%, and radial height clearance to under 38mm. For sizes greater than 24-inch diameter, two smaller rings can be joined.

This is an inspection system designed to tackle a wide range of inspection challenges including:

- Bare / Painted Pipes
- Buried Pipes

 Sleeved or Unsleeved Road Crossing Pipes



Lightweight Materials



Smart Sensors



Ring Joining



Advanced Materials



Easy-Fit Modules



Pneumatic Loading

Low Profile



Spring-Lock Latch



Ergonomic Design

Available Transducer Types



2-row transducer modules with 30 mm spacing for medium frequency inspection.



2-row transducer modules with 42 mm spacing for low frequency inspection.



3-row transducer modules with 42 mm & 21 mm spacing for inspection across an ultra-wide band frequency range without having to swap modules.

Specifications

Number of Channels	16	
Nominal Pipe Size (NPS)	5" to 40" (DN 150 to 1000)	
Operating Temperature	-40°C to 150°C (-40°F to 302°F)	
Radial Clearance	38 mm (1.5")	
Transduction System Compatibility	Wavemaker® G4 & G4 ^{mini}	

EFC Solid Rings

The solid transducer rings are typically used for standard screening of pipes with nominal size between 2 and 8 inches in diameter. The rings are attached to the pipe by tightening the two large handles which push the spring loaded transducers onto the pipe to obtain good shear contact.

Standard rings have 2 rows of transducers to transmit torsional wave modes. Customised rings can be specially produced in other sizes or with 4 rows of transducers to allow for inspection using both longitudinal and torsional guided wave modes



Spring Loaded Transducers



High Temperature Version Available



Precision Milled Body



HT

Ergonomic Fastening Handles

Available Models



LITE

Spring-loaded transducer ring for inspection of pipes up to 6" diameter. Key application areas include:

- Bare / Painted Pipes
- Sleeved / Unsleeved Road Crossing Pipes
- Buried Pipes



Similar to LITE solid ring but specifically designed to inspect higher temperature pipes (< 350°C). Key application areas are the same as the ones listed for LITE rings but also include:

· High Temperature Pipes

Specifications

Module Type	LITE	HD-HT
Number of Channels	8 or 16	
Nominal Pipe Size (NPS)	2" to 8" (DN 50 to 200)	
Operating Temperature	-40°C to 150°C (-40°F to 302°F)	-40°C to 350°C (-40°F to 662°F)
Radial Clearance	76 mm (3")	
Transduction System Compatibility	Wavemaker® G4 & G4 ^{mini}	

SCREENING SCREENING

EFC Inflatable Rings



These transducer rings are designed to provide effective inspection capability, particularly for larger diameter pipes. Pneumatic pressure is used to press transducers modules (which are mounted onto this ring) against the pipe wall. These modules are fully interchangeable between inflatable collars of all sizes.

For sizes greater than 24-inch diameter, two smaller inflatable type rings can be linked together as detailed in a specific procedure for joining rings. Non-standard sizes (up to 60 inch) and 8-channel (non-EFC) rings can be produced to special order.



Pneumatic Loading



Ring Joining



Screw-Lock Latch

Available Transducer Types

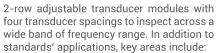


Standard

2-row transducer modules with a single fixed spacing for medium frequency inspection. Key application areas include:

- · Bare / Painted Pipes
- Sleeved / Unsleeved Road Crossing Pipes

Adjustable



- Buried Pipes
- · Pipes with many welded supports
- Inspections for Localised Pitting

Specifications

Module Type	Standard	Adjustable
Number of Channels	1	16
Nominal Pipe Size (NPS)	6" to 36" (DI	N 150 to 900)
Operating Temperature	-40°C to 150°C (-40°F to 302°F)	
Radial Clearance	63 mm (2.5")	
Transduction System Compatibility	Wavemaker	® G4 & G4 ^{mini}

HT Inflatable Rings



High Temperature (HT) rings and modules have EFC performance with the added capability of testing pipes operating at up to 350°C, provided that the ring is removed from the pipe within 15 minutes of being applied.

In order to carry out the guided wave inspection, only a 50-cm (20-inch) wide strip of insulation needs to be removed. No couplant is required.



Pneumatic Loading



Rina Joinina



High Temperature
Operation



Smart Sensors



Screw-Lock Latch

Available Transducer Types



HT

2-row adjustable transducer modules with two different spacings to inspect across a wide band of frequency range. Key application areas include:

- Bare / Painted Pipes
- Sleeved / Unsleeved Road Crossing Pipes
- Buried Pipes
- High Temperature Pipes



Adjustable

The 2-row adjustable transducer modules with four transducer spacings described in the EFC Inflatable Rings page can also be mounted in the HT Inflatable Rings if the full temperature range is not required.

Specifications

Module Type	НТ	Adjustable
Number of Channels	1	6
Nominal Pipe Size (NPS)	6" to 36" (DN 150 to 900)	
Operating Temperature	-40°C to 350°C (-40°F to 662°F)	-40°C to 150°C (-40°F to 302°F)
Radial Clearance	63 mm (2.5")	
Transduction System Compatibility	Wavemaker® G4 & G4 ^{mini}	

SCREENING SCREENING



HD Solid Rings

The High Definition (HD) solid rings have EFC performance and utilise the high frequency range available with the Wavemaker® G4mini or the Wavemaker® G4 with the medium frequency option (LF+MF option) for applications where higher sensitivity and resolution are required.

Such applications typically include:

- interface penetrations
- supports
- localised pitting



Spring Loaded Transducers



High Temperature Version Available









Available Models

HD

Spring-loaded transducer ring for inspection of pipes with up to 6" diameter at a high frequency range. Key application areas include:

- Bare / Painted Pipes
- Sleeved / Unsleeved Road Crossing Pipes
- Buried Pipes
- · Pipes with many welded supports
- · Concrete Anchor Supports
- · Inspections for Localised Pitting

HD-HT

HD solid ring specifically designed to inspect higher temperature pipes (< 350°C).

Key application areas include:

- Bare / Painted Pipes
- Sleeved / Unsleeved Road Crossing Pipes
- · Buried Pipes
- · Pipes with many welded supports
- Concrete Anchor Supports
- · Inspections for Localised Pitting
- High Temperature Pipes

Specifications

Module Type	HD	HD-HT
Number of Channels	8 (or 16
Nominal Pipe Size (NPS)	3", 4", 6" (DN	80, 100, 150) ^(•)
Operating Temperature	-40°C to 150°C (-40°F to 302°F)	-40°C to 350°C (-40°F to 662°F)
Radial Clearance	51 m	m (2")
Transduction System Compatibility	Wavemaker® G4 (with MF op	tion) & Full (or Licensed) G4mini

(*) For 2.5" & under check Claw Transducers

HD Inflatable Rings



The HD inflatable ring has been developed for the same applications as the HD solid ring where higher sensitivity and resolution are required, and pipe sizes are larger than 6 inches.

When mounted with HD transducers, the use of this type of ring requires the Wavemaker® G4mini or the Wavemaker® G4 with the medium frequency option (LF+MF option).



Pneumatic Loading



Ring Joining



High Frequency Operation Capable



Smart Sensors



Screw-Lock Latch



Enhanced Circumferential Sensitivity

Available Transducer Types



HD

2-row fixed space transducer modules with four transducers per module to inspect at a high frequency range. Key application areas include:

- Bare / Painted Pipes
- · Sleeved or Unsleeved Road Crossing Pipes
- · Pipes with many welded supports
- Concrete Anchor Supports
- Inspections for Localised Pitting

Adjustable



The 2-row adjustable transducer modules with four transducer spacings described in the EFC Inflatable Rings page can also be mounted in the HD Inflatable Rings to cover a wider range of applications: for example:

- Buried Pipes
- Pipes with general corrosion

Specifications

Module Type	HD	Adjustable
Number of Channels	1	6
Nominal Pipe Size (NPS)	6" to 36" (DN	l 150 to 900)
Operating Temperature	-40°C to 150°C ((-40°F to 302°F)
Radial Clearance	63 mm	1 (2.5")
Transduction System Compatibility	Wavemaker® G4 (with MF opti	ion) & Full (or Licensed) G4mini

SCREENING SCREENING

Claw Transducers



The extendible small diameter transducer or "Claw" is able to fit between closely spaced tubes where conventional rings cannot fit.

There is also a remote access option where the tool head is attached to a 2-metre-long extension arm that allows inspection of difficult to access tubes or pipes.

Different transducer spacing options are available.



Spring Loaded Transducers



High Temperature Version Available



High Frequency
Operation Capable



Ergonomic Fastening Handles



Tube Applications

Available Models

Claw

Extendible claw transducers suitable for low frequency guided wave inspection of:

- Boiler Tubes
- Heater Tubes
- Furnace Tubes

Claw-HT

Similar to the Claw but specifically designed to inspect higher temperature pipes and tubes (< 350°C).

Key application areas include:

- Boiler Tubes
- Heater Tubes
- Furnace Tubes

Specifications

Module Type	Claw	Claw-HT
Number of Channels		8
Nominal Pipe Size (NPS)	3/4" to 2.5" (DN 20 to 65)	
Operating Temperature	-40°C to 250°C (-40°F to 482°F)	-40°C to 350°C -40°F to 662°F)
Radial Clearance	38 mm (1.5")	
Transduction System Compatibility	Wavemaker® G4 (with MF op	tion) & Full (or Licensed) G4 ^{mi}



Slinky Low Profile Rings

The ultra low profile ring or "Slinky" was specifically designed to be able to fit around pipes that have a very limited radial clearance, like those commonly found in culverts or pipe racks. Typically less than 25 mm of clearance is required to be able to mount the rings.

Due to their design, the low profile rings cover a smaller pipe size range than the traditional solid rings.

Standard low profile rings are configured for API nominal pipe sizes, within API 5L tolerance. These ultra low profile transducer rings are suitable for low clearance inspection of:

- · Bare / Painted Pipes
- · Sleeved Pipes
- Insulated Pipes



Low Profile



Precision Cast Body



Available Transducer Types



Green

2-row transducer modules with a single fixed spacing for high frequency inspection.



Blue

2-row transducer modules with a single fixed spacing for medium frequency inspection.




Red

2-row transducer modules with a single fixed spacing for low frequency inspection.

Specifications

Number of Channels	8 or 16
Nominal Pipe Size (NPS)	2" to 8" (DN 50 to 200)
Operating Temperature	-40°C to 120°C (-40°F to 248°F)
Radial Clearance	25 mm (1")
Transduction System Compatibility	Wavemaker® G4 & Full (or Licensed) G4 ^{mini}

|2| SCREENING | SCREENING | 1



Subsea GWT

With the experience gained from many inspections in both the North Sea and the Gulf of Mexico, GUL's Subsea GWT equipment has evolved into a reliable modular system.

GUL Subsea rings are easily adjusted to fit different pipe sizes, and are available for both ROV or diver deployment.

The advantages of using the Sub-Sea rings include:

- Screening unpiggable sections of line for internal or external corrosion/erosion.
- Screening under weight coat and insulation with minimal cleaning and excavation.
- On-site analysis allows the ROV to perform follow up indications.

Available Deployment Types



A Subsea G4mini is mounted on the ROV. A hydraulic connection is used for opening and closing the ring. The test is carried out from the ROV control room.

Diver Deployed



The test is controlled via an umbilical from a topside interface box to the Wavemaker instrument. The rings are installed on a clean section of pipe by 1 or 2 divers using a mechanical clamping mechanism.

Specifications

Deployment Type	ROV	Diver
Number of Channels	12	12
Nominal Pipe Size (NPS)	6" to 10" (DN 150 to 250)	4" to 26" (DN 100 to 650)
Operating Depth	Down to 3,000 msw	Any diver depth
Transduction System Compatibility	Wavemaker® Subsea G4 ^{mini} only	Wavemaker® G4 ^{mini} (< 50m depth) Subsea G4 ^{mini} (> 50m depth)



G-Scan Rail Track Screening

The G-Scan is a long range, rapid rail inspection system which is deployed on rail tracks during normal operation. This system uses low frequency guided waves which can travel along the rail and detect defects, such as corrosion, at any location throughout the section including the foot of the rail. The G-Scan is only compatible with the Wavemaker® G4 (32 channels required).

The G-Scan is ideally suited for low frequency guided wave inspection of:

- Level crossings
- General rail screening

Tunnels

Rail welds of all kinds

Principle of Operation

A structure can support many guided wave modes at any given frequency. Each mode carries the guided wave energy in different parts of the rail cross section. Using several modes simultaneously, the entire rail cross section can be inspected in a single test. In addition, by examining which mode is reflected from a defect, it is possible to determine in what part of the rail cross section the defect is located.



Example of guided wave mode shapes with energy concentrated in the foot (left) and web (right) of the rail respectively.



Unlike conventional ultrasonic inspection, guided waves provide 100% volumetric inspection and can inspect tens of metres in a single test.

Specifications

Number of Channels	26
Rail Sizes	CEN60, CEN56, CEN54, CEN50
Operating Temperature	-40°C to 120°C (-40°F to 248°F)
Transduction System Compatibility	Wavemaker® G4

14 SCREENING SCREENING

GUIDED ULTRASONICS LTD. TIMELINE

Result of first attempt without a full understanding of guided waves.

Source: Bartle, P. M. (1987). "Acoustic pulsing monitoring: principles operational requirements and potential," The Welding Institute, Abington, Cambridge



Transducer ring, early site test (circa 1994)



1994

2011



Dolphin Lab System developed.



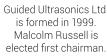
Disperse software released (Lowe & Pavlakovic).

Method and Transduction

Alleyne & Cawley).



WavePro™ software developed based on site experience and customer feedback.





1999

SE16 System launched.







1986



Modular range of

1992



1996

2010

Claw transducer for boiler tube inspection released.

1998



2008



2004

2000

2005



First sub-sea inspection





Wavemaker® G4 launched. Introduces new advances in Guided Wave Testing.





16

GUL

2012



Patented absolute calibration routine introduced (GUL).



gPIMS® Corrosion Monitoring sensors. Starts the revolution



Unrolled Pipe Display and focusing released in WavePro™.

2007



Wavemaker® G3 launched. Set the standard for Guided Wave Testing for almost a decade.



Tube inspection tool developed and released.

2014

2016

2017

2018

2020

2022



Wavemaker ® G4mini launched. Lightweight and powerful

Compact® rings launched. Lightweight, fast, efficient, and reliable.



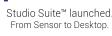
Patented Quantitative Short Range (QSR)



QSR1® launched. Ground-breaking technology.



aPIMS® FCU launched. Autonomous Monitoring.





Launch of the QSR® Axial Scanner. Opening up more possibilities...





SCANNING

QSR® is the first quantitative guided wave system. This Quantitative Short Range (QSR) method scans short sections of pipe for independent verification and prove-up. The patented analysis technique permits quantitative measurement of the remaining wall of the inspected area without needing to get direct access to it and with minimal surface preparation required.

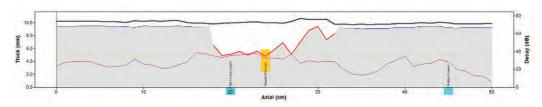
For example, an inspector can quantify Corrosion Under Pipe Supports (CUPS) without lifting the pipe, measure wall thickness under external corrosion scabs without disturbing them, and inspect wall penetrations.

The QSR® systems automatically measure:

- Average Wall Thickness
- Minimum Remaining Wall Thickness



The results are presented as a thickness profile of the scanned section:



QSR1®



The QSR1® device incorporates the latest guided wave quantitative short range (QSR) technology and hardware.

The QSR1® moves axially along the top of the pipe, sending guided waves around its circumference to generate a thickness profile of the area of interest. The system provides a quantitative measure of the average wall, as well as the remaining pipe wall thickness.



Lightweight 9 kg / 20 lbs

High Speed



Removable Battery



Robust Design



7" LCD Touch Screen



Semi-Automated Scanning



Extended Frequency Range

Data Acquisition



Operator Identification



Built-In GPS

Supplied with



WaveProQSR™ License



USB Cable



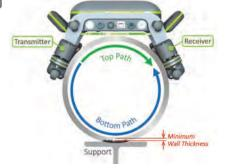
Mains Charger



Ethernet Cable



Transport Case



Specifications

Nominal Pipe Size (NPS)	6" to 24" (DN 150 to 600)
Pipe Thickness	6 mm to 13 mm (0.236" to 0.512")
Operating Temperature	-20°C to 70°C (-4°F to 160°F)
Communications	USB, LAN
Clearance	Varies according to diameter. Special frames available for limited clearance.

18 SCANNING SCANNING 19

QSR[®] Axial



The QSR® Axial combines with the QSR1® electronics pod to send guided waves axially along a pipe.

This orientation allows even further applications for the QSR® System, like clamped supports, wall penetrations, and air-ground interfaces.





Low Profile





The QSR® Axial Traction Unit allows for Motorized Scanning of pipes between 6" and 16" (DN 150 to 400) in diameter.

Supplied with



Transport Case



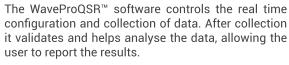
Adapter Cable



Specifications

Nominal Pipe Size (NPS)	Manual Scan:	4", 18" to 36" (DN 100, DN 450 to 900)
Nominal Pipe Size (NPS)	Motorized Scan:	6" to 16" (DN 150 to 400)
Pipe Thickness	6 mm to 15 mm (0.236" to 0.590")	
Operating Temperature	-20°C to 70°C (-4°F to 160°F)	
	Sensor:	Less than 28 mm (1.1")
Clearance	Traction Unit:	Less than 85 mm (3.4")

WaveProQSR™ Software



WaveProQSR™ runs on a Windows® based operating system, and interfaces with the QSR® instrument via USB or Ethernet connection.

> The software interfaces with GUL's cloud-based Machine Leaning platform. in order to further automate the analysis, validation, and reporting functions. This tool increases consistency and reduces the time required to train new inspectors.



Windows® 7 to 11

6.70



Multiple Connection Interface Options



Automated Configuration



Rapid Data Processing



Reporting & Exporting Functions



Routine Software Updates



Advanced Data Quality Checks



Laser User Friendly

Basic Features



Automated Configuration

The WaveProQSR™ routines automatically optimise the instrument configuration for the detected pipe diameter, pipe wall thickness, and coating. These routines minimize configuration errors and setup time.

As the system scans, the software continuously adapts to collect the optimum data set for each location along the pipe.



Reporting & Exporting

The system records the average wall thickness as well as the minimum wall thickness for each scanned location.

This defect profile forms the base of the report and can also be exported to a spreadsheet for further FFS calculations.

SCANNING SCANNING



MONITORING

Continuous monitoring of pipework for corrosion and erosion provides insight into the impact of operating decisions on the integrity of that pipework. This insight enables better-informed decisions that enhance profitability and compliance.

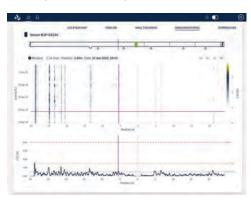
GUL's Monitoring Systems achieve this by:

- permanently installing robust sensors on the pipe,
- collecting data using a variety of either temporary or permanent electronics,
- processing the data with analytical software embodying Guided Ultrasonics' decades of expertise in GWT Analysis,

This combined system allows us to collect frequent data that improves responsiveness, sensitivity, and reliability. The system is not only capable of tracking the thickness at the sensor location, but can uniquely also provide large area coverage that can discover any randomly occurring defects away from the sensor.

Area Monitoring data visualized on GUL Studio: Easy-to-understand pipe condition tracking.

- serving up the resulting asset condition information in Monitoring Studio, and
- providing for the export of this information to historians, to facilitate correlation of changes on condition with changes in operating conditions.



GUL Studio



The Monitoring Studio is a user friendly way to view the data generated by our monitoring systems, analyse it for information such as corrosion rates, and generate reports.

It is a secure cloud-based portal that allows an inspection engineer easy access to data they need from their desktop or mobile devices.

The platform includes:

- · Data management
- · Audit & Data review
- Secure data storage

- Data interpretation
- Powerful analytics
- · Secure data export

Dual Capacity

Small Area Thickness Monitoring


The wall thickness underneath the sensor can be tracked in 8 segments around the circumference of the pipe.

The guided wave method used by the gPIMS® is tolerant of rough corrosion surfaces and is accurate to within tens of microns.



Large Area Corrosion Monitoring

Corrosion can be detected and tracked anywhere within the diagnostic length along the length of the pipe. Frequent data collection and advanced signal processing - via the GUL Studio - achieves sensitivities better than 1% cross-section change.



MONITORING MONITORING

gPIMS® Field Control Unit



The Field Control Unit (FCU) samples data from gPIMS® Sensors which provide both thickness and large area monitoring data.

The gPIMS® FCU collects data automatically without the need for a Wavemaker® instrument nor a standard orange connection box. This unit can be retrofitted to most existing models of gPIMS® Sensors.



ATEX / IECEx version available



Automatic Collection



Rechargeable Battery (for non-EX)



Dual Capability hickness Monitoring



Solar Recharge Option (for non-EX)



GUL Studio

Available Configurations

USB

A unit designed for periodic data retrieval. The unit stores a copy of the collected data in an easy-to-access USB Key.

4G

Designed for autonomous data upload, this unit is supplied with an active 4G SIM Card that works in most countries.

EX

An ATEX/IECEx certified unit for use in hazardous atmosphere restricted areas. designed for autonomous data upload via Wi-Fi network.

Specifications

Configurations	USB	4G	EX
Number of Channels	16		
Sensor Compatibility	gPIMS®	Sensors	gPIMS® EX Sensors
Typical Battery Life	500 Collections	250 Collections	500 Collections
Solar Panel Charging	Compatible with G	UL Supplied Panel	Not Available
Cellular Modem (LTE/UMTS/GSM)		Queltec EG21-G	
Internal Data Storage	Minimum 8GB (Archives last 2000 Collections)		
Removable Data Storage	USB Key		
Configuration Interface	Wi-Fi	USB Device	Wi-Fi

gPIMS® Sensor Rings

The qPIMS® sensor rings are an environmentally robust range of sensors developed to be easily bonded onto the pipe, sealed and then left in place. All gPIMS® sensors are able to provide both local thickness monitoring (under the sensor) and large area (quided wave) monitoring data.

A cable connects the qPIMS® sensor to the Automated Field Control Unit (FCU), or to an easy-to-access connection box.

A connection box requires a Licensed Wavemaker® configured for repeat testing to obtain data. The instrument would detect the data collection settings, so it can be used by operators with minimal training.



Low Profile

GUL Studio



Smart Sensors



Dual Capability Thickness Monitorina

Efficient Installation



ATEX / IECEx version available



Advanced Materials



Environmentally Protected



Available Models



EFC

A 16-channel aPIMS® ring kit for applications in higher consequence areas that do not require hazardous area certification.



EX

An ATEX/IECEx certified 16-channel gPIMS® ring kit for use in restricted areas where hazardous atmospheres may be present.

Specifications

Model	EFC	EX	
Nominal Pipe Size (NPS)	3" to 72" (DN 80 to 1800)	6" to 48" (DN 150 to 1200)	
Pipe Thickness	3 mm to 50 mm (0.118" to 2")		
Operating Temperature	-40°C to 90°C (-40°F to 194°F) / 130°C (266°F) with special order		
Radial Clearance	25 mm (1")		
Sensor Axial Length	200 mm (8")		

MONITORING MONITORING



TRAINING

As with all inspection methods, good training of guided wave inspectors forms a critical part of the development of the technology. Experienced, skilled inspectors can make a significant difference in how useful results are to the end client. Therefore, GUL has always been fully committed to developing and improving quality training modules that allow inspectors to learn as effectively as possible.

GUL has trained over 2,500 inspectors globally and continues to host more than 50 training courses each year. Both classroom and on-site training are available.



Appreciation Course

One-day introductory level course which aims to provide an introduction to the guided wave testing (GWT) method and to the screening of pipes using the GUL Wavemaker® system.

Course Content

- · Introduction to Guided Ultrasonics Ltd.
- Guided Wave Testing Basics
- Guided Wave Monitoring
- Guided Wave Inspection Savings
- GUL Training and Support
- Guided Wave Testing Case Studies



Level 1 P

Suitable for NDT inspectors new to the field of Guided Wave Testing (GWT) (40 hours).

Course Content

- Level 1 guided wave theory
- Introduction to Wavemaker® system
- Introduction to WavePro[™] Software
- Selection of test parameters
- Basic data interpretation
- Basic reporting

Recommended Qualifications

- Experienced Level 2 UT technician, or
- Degree or HNC in a technical subject



Level 2 SP

Advanced application specific training course for the inspection of supports and process pipework (40 hours).

Course Content

- Advanced equipment configuration
- Advanced data collection
- Advanced calibration
- Inspection of supports
- Inspection of welds & pipe fittings
- Detailed review of Level 1 work

Requirements

- Level 1 Pipe qualification
- 6 months of on-site experience



Level 2 XB

Advanced application specific training course for the inspection of road crossings and buried pipes (40 hours).

Course Content

- Advanced data interpretation
- Advanced data collection protocols
- GWT of buried pipes
- GWT of pipes under road crossings
- Pitch & catch configuration
- · Combining transducer rings

Requirements

- · Level 1 Pipe qualification, and
- 6 months of on-site experience

26 TRAINING TRAINING 27



Level 1 Q

Suitable for Level 2 NDT inspectors new to the field of GWT using the QSR® (16 hours).

Course Content

- · Guided wave theory
- Introduction to QSR1® scanning system
- Introduction to WaveProQSR™ Software
- Data Collection Procedures
- Basic data analysis
- · Basic reporting

Recommended Qualifications

- Experienced NDT technician (1 year), or
- Experienced Level 2 NDT technician, or
- Degree or HNC in a technical subject



Level 2 QT

Advanced application specific training course for the inspection of touch-point supports (16 hours).

Course Content

- Advanced equipment configuration
- Advanced data collection
- Advanced data analysis
- Reporting

Requirements

- Level 1:Q qualification, and
- Degree or HNC in a technical subject, or
- Valid Level 2 or 3 UT qualification



Level 2 PM


Advanced application specific training course for the installation of the gPIMS® corrosion monitoring system (32 hours).

Course Content

- Introduction to gPIMS®
- Guided wave monitoring
- Installation of gPIMS®
- Practical session

Requirements

- Level 1 Pipe qualification
- 6 months of on-site experience



SERVICES

At a Glance

Consultancy

Our clients can benefit from the extensive experience GUL has gathered in the field of guided waves over decades. Inspection procedure development, signal data review and advanced numerical modelling are among the consultancy services which we can provide. Our many high-profile industry research and development projects have enabled us to confidently handle bespoke customer requirements. Our experts are available to provide on and off-site support around the world.

• Audit & Data review

- On and off-site support
- Procedure development
- · Bespoke developments
- Modelling

Equipment Services

GUL operates an equipment rental business to assist our existing clients in the delivery of top quality inspection services. We provide equipment calibration and maintenance services to ensure that our clients' equipment are always performing optimally. Our customers can count on our dedicated team of technicians to provide prompt and competitive equipment repair services.

- Rental
- Repairs
- Calibration
- Maintenance

28 TRAINING SERVICES 29





Wavemaker House, London, TW8 8HQ United Kingdom

www.guided-ultrasonics.com info@guided-ultrasonics.com +44 845 605 0227



©2022 Guided Ultrasonics Ltd. All rights reserved. GUL Catalogue2022_rev0 (ENG).